

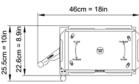
## Weight & Dimensions







TOP VIEW - IN USE

ltem	Boxes	Shipping Wt.		Net Wt.	
		kg	lbs	kg	Lbs
Complete System for one Capsule Size	Box 1/1	19.6	43.0	15.0	33.0
Extra Change Parts	Box 1/1	12.0	26.0	6.5	14.0
Extra Tamper	Box 1/1	1.0	2.0	0.5	1.0
Extra Tamper and Orienter Base	Box 1/1	2.5	6.0	1.7	4.0
Vibrator MPC6	Box 1/1	8.5	19.0	6.5	14.0

ProFiller 3600 Brochure 1404 6